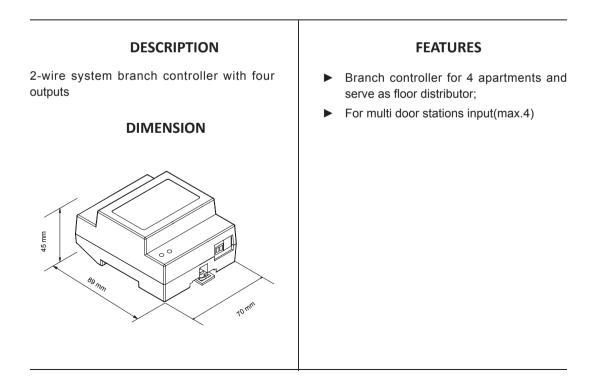
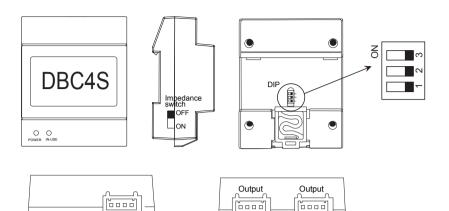
DT Accessories DT-DBC4S





1. Parts and Functions



IN-USE:Status indicator, it will light up when receives signal.
POWER:Working indicator, it will light up when plugs in power supply.
Impedance Switch:Video match switch, the last DBC4S at the end of the bus should set ON to match the video impedance, the power indicator will turn to orange after setting.

A B

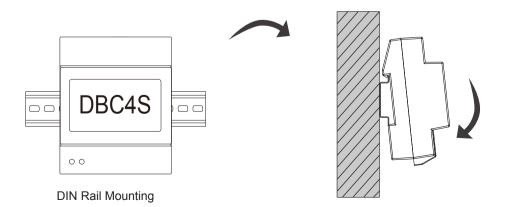
C D

Bus:Input port,bus connection port.

BUS

A,B,C,D:Output port,connect to indoor monitors or door stations. DIP :Used for current control when connected with different devices.

2. Unit Mounting



3. Specification

- * Power Supply :
- * Temperature: -10°C~+40°C
- * Wiring:
- * Dimension:

-10°C~+40°C; 2 wires (non-polarity); 89(H)×70(W)×45(D)mm

DC24V

4. Ordering Information

Model No.	Brief Description	Remark
DT-DBC4S	4 branch controller	

5. Packing Information



Quanlity: 25PCS

Gross Weight: 0.17Kg